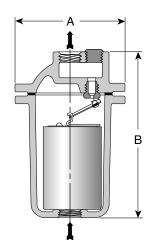


200 Series Inverted Bucket Steam Traps

Cast Iron for Vertical Installation

For Pressures to 250 psig (17 bar)...Capacities to 20,000 lb/hr (9,072 kg/hr)





The most reliable steam trap known—the inverted bucket—provides efficient condensate drainage of virtually all types of steam-using equipment. Put the inverted bucket to work in a tough cast iron package, and you have the best of both worlds. Because they operate efficiently for longer periods of time, Armstrong cast iron inverted buckets add solid energy savings to lower replacement/labor costs.

A unique leverage system multiplies the force provided by the bucket to open the valve against system pressure. The mechanism is free-floating, and has no fixed pivots to create wear or friction.

Because the mechanism is located at the top of the trap, no dirt can collect on the orifice. Small particles of dirt are held in suspension until discharged by the full differential purging action when the bucket sinks, pulling the valve off the seat.

The discharge orifice is surrounded by a water seal, preventing live steam loss. Automatic air venting is provided by a small vent hole in the bucket, which provides continuous automatic air and CO₂ venting at steam temperature.

Inverted bucket traps drain continuously, although discharging intermittently, allowing no condensate backup. They are also resistant to water hammer.

Maximum Operating Conditions

Maximum allowable pressure

(vessel design): 250 psig @ 450°F (17 bar @ 232°C) Maximum operating pressure: Model 211-216: 250 psig (17 bar)



Connections

Screwed NPT and BSPT

Materials

Body: ASTM A48 Class 30
Internals: All stainless steel—304
Valve and seat: Hardened chrome steel—17-4PH
Test plug: Carbon steel

Options

- Stainless steel internal check valve
- · Thermic vent bucket
- · Scrub wire

Specification

Inverted bucket steam trap, type ... in cast iron, with continuous air venting at steam temperature, free floating stainless steel mechanism, and discharge orifice at the top of the trap.

How to Order

Specify:

- Model number
- · Size and type of pipe connection
- Maximum working pressure that will be encountered or orifice size
- Any options required

For a fully detailed certified drawing, refer to CD #1001.

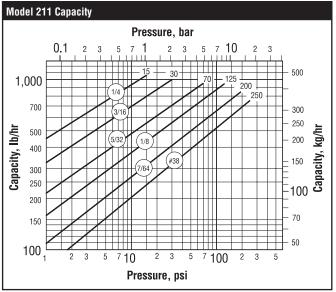
200 Series, Bottom Inlet, Top Outlet Traps Add suffix "CV" to model number for internal check valve, "T" for thermic vent bucket.												
Model No.	211		212		213		214		215		216	
	in	mm	in	mm	in	mm	in	mm	in	mm	in	mm
Pipe Connections	1/2	15	1/2, 3/4	15, 20	1/2, 3/4, 1	15, 20, 25	1, 1-1/4	25, 32	1, 1-1/4, 1-1/2	25, 32, 40	1-1/2, 2	40, 50
Test Plug	1/8	3	3/8	10	1/2	15	1/2	15	3/4	20	1	25
"A" (Flange Diameter)	4-1/4	108	5-1/4	133	6-3/8	162	7-1/2	190	8-1/2	216	10-3/16	259
"B" (Height)	6-3/8	162	8	203	10-3/4	273	12-1/2	317	14-5/16	364	18	457
Number of Bolts	6		8		6				8		12	
Weight Ib (kg)	6 (2.7)		11-1/2 (5.2)		20-1/4 (9.2)		33 (15.0)		44-3/4 (20.3)		77-1/2 (35.2)	

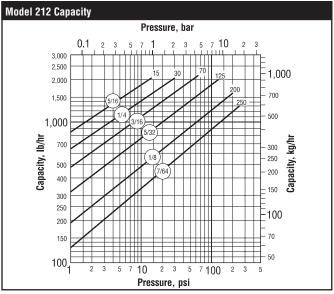
200 Series Inverted Bucket Steam Traps

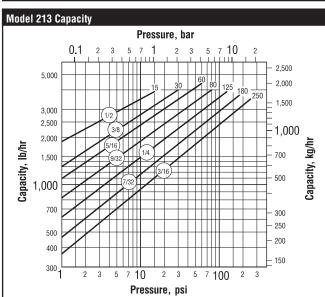
Cast Iron for Vertical Installation

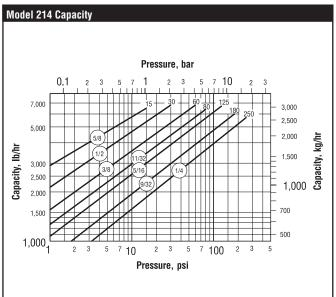
For Pressures to 250 psig (17 bar)...Capacities to 20,000 lb/hr (9,072 kg/hr)

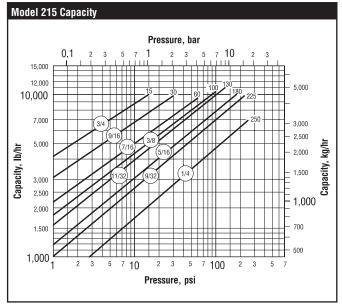


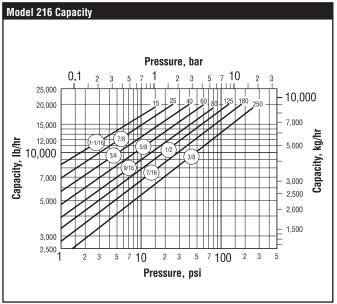












Designs, materials, weights and performance ratings are approximate and subject to change without notice. Visit www.armstronginternational.com for up-to-date information.